# L225-1CT-M

Spotlights | For 1CT track

Dry location





Order	ing Info	rmation								Clear Form
Date:							Quantity:			
Project	:						Note:			
Type:										
Speci	fications	S								
Lumina	<b>aire  </b> Exan	nple Code: L	_225-1CT-	M-12-8-W	/30H-N-[ ]-2-BA					
Product	Canopy 1	Size	Voltage	Version	CCT & CRI	Beam Angle	Accessories-Holder <sup>2</sup> (optional)	Accessories-Louver <sup>3</sup> (optional)	Stem Length <sup>4</sup>	Finish <sup>5</sup>
L225		M								
	1CT	M medium	12 12V 48 48V	4 4W 8 8W	<b>W27H</b> 2700K 90+ <b>W30H</b> 3000K 90+	SS super spot 7° S spot 20° N narrow flood 30° F flood 48°	HLD louver holder	ELB4 eggcrate louver, black anodized	2 2" (51mm) X custom length	Aluminum Finishes: BA black anodized WH white powder coat
Remote		ents (Order	ed Separa	ately)		*	<sup>r</sup> Consult MP Lightir	ng Website or Facto	ry.	

#### Specification

- 1. See pg.3 for different canopy options and its dimensions.
- 2. HLD is required for louvers, Super Spot beam angle, and other accessories supplied on site.
- 3. ELB4 accessory not available with Super Spot beam angle option.
- 4. 1" (25mm) increments to maximum of 8' (2438mm). Minimum 4" (102mm) stem for C23 canopy.

  5. Refer to Appendix or MP Lighting website for complete look of luminaire with different finish options. Please consult factory for custom finish for shrouds. WH not available with Super Spot beam angle.

#### Warranty Notes & Disclaimer

Malfunction and damage to product due to incompatible dimming system or misuse will not be covered under warranty. Consult MP Lighting for recommended drivers. If the fixture has an option to be installed with a dimming control system, consult a dimming system manufacturer with minimum load before installing. MP Lighting reserves the right, at its sole discretion, at any time and without notice, to make design changes to any of our products. Consult MP Lighting website for most updated documentation.

# L225C-M-1CT

#### **INTERIOR**

Spotlights | For 1CT track

Dry location





ı	Π.	_	rf	:_	r	~	_	n	C	
1	М	е	П	O	П	Ш	Ιd	П	C	t

Wattage	Forward Current	Power Consumption Budget per fixture (including driver)	LED output (Source)	Fixture Output (Delivered)
4W	350mA	4W	440 lm	208-261 lm
8W	700mA	8W	880 lm	371-433 lm

### Application

Environment Dry Location approved. IP 20.

Mounting Mounts to a single circuit track with an adapter (included with fixture).

#### Electrical

Electrical Low Voltage 1 Circuit Track: 60W/12V | 96W/48V

Compatible Drivers 12V: 0-10V, ELV dimmable. | 48V: 0-10V, DALI dimmable

#### **Luminaire Construction**

LED Light Source Colour Consistency:

2-step MacAdam: 2700K, 3000K, 90+ CRI

Weight N/A

Material Fixture: machined marine-grade aluminum

Supplied with Standard installation housing

Warranty & LED Life 5 years limited warranty

Estimated useful life of LED is 50,000 hours.

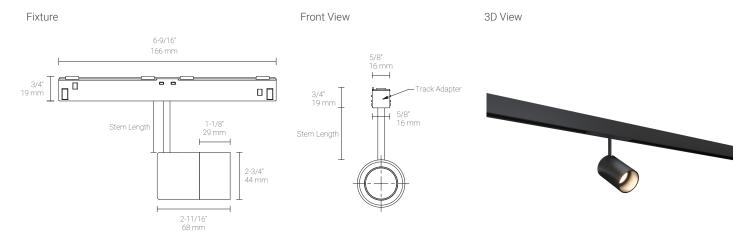
### Ordered Separately

System Components Power supplies: remote driver

Please consult factory or visit Recommended Drivers for available driver options.

# Mounting Options & Dimensions

#### **LED Fixture Dimensions**



## Appendix

#### **Aluminum Finishes**



#### Aluminum Finishes with HLD



BA black anodized

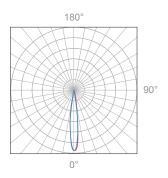
#### Accessories



**BA** black anodized

# 4W, 3000K, 90+ CRI

#### Polar Candela Distribution



#### Beam Width: 20°

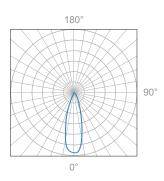


#### Illuminance at a Distance

Distance		Center Beam fc	Beam Width				
3.0ft	0.91m	180.3fc	1.0ft	0.30m	1.0ft	0.30m	
6.0ft	1.83m	30.9fc	2.1ft	0.64m	2.1ft	0.64m	
9.0ft	2.74m	19.2fc	3.1ft	0.94m	3.1ft	0.94m	
12.0ft	3.66m	10.7fc	4.1ft	1.25m	4.1ft	1.25m	
15.0ft	4.57m	7.3fc	5.2ft	1.58m	5.2ft	1.58m	
18.0ft	5.49m	5fc	6.2ft	1.89m	6.2ft	1.89m	

Delivered Lumen: 261 lm
■ Vertical Beam Spread: 19.5°
■ Horizontal Beam Spread: 19.5°

#### Polar Candela Distribution



Beam Width: 30°



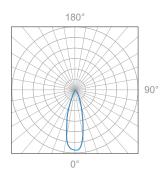
#### Illuminance at a Distance

Distance		Center Beam fc	Beam Width				
3.0ft	0.91m	114.2fc	1.4ft	0.43m	1.4ft	0.43m	
6.0ft	1.83m	28.8fc	2.9ft	0.88m	2.9ft	0.88m	
9.0ft	2.74m	12.8fc	4.3ft	1.31m	4.3ft	1.31m	
12.0ft	3.66m	7.5fc	5.7ft	1.74m	5.7ft	1.74m	
15.0ft	4.57m	4.8fc	7.2ft	2.19m	7.2ft	2.19m	
18.0ft	5.49m	3.4fc	8.6ft	2.62m	8.6ft	2.62m	

#### Delivered Lumen: 251 lm

■ Vertical Beam Spread: 26.9° ■ Horizontal Beam Spread: 26.9°

#### Polar Candela Distribution



Beam Width: 48°



#### Illuminance at a Distance

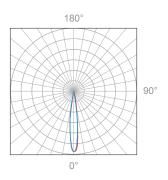
Distance		Center Beam fc	Beam Width				
3.0ft	0.91m	45.9fc	2.6ft	0.79m	2.6ft	0.79m	
6.0ft	1.83m	11.7fc	5.3ft	1.62m	5.3ft	1.62m	
9.0ft	2.74m	5.2fc	7.9ft	2.41m	7.9ft	2.41m	
12.0ft	3.66m	3fc	10.6ft	3.23m	10.6ft	3.23m	
15.0ft	4.57m	2fc	13.2ft	4.02m	13.2ft	4.02m	
18.0ft	5.49m	1.6fc	15.9ft	4.85m	15.9ft	4.85m	

Delivered Lumen: 224 lm

Vertical Beam Spread: 47.6°
Horizontal Beam Spread: 47.6°

# 8W, 3000K, 90+ CRI

#### Polar Candela Distribution



#### Beam Width: 20°

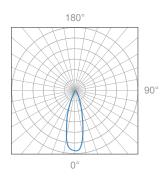


#### Illuminance at a Distance

Distance		Center Beam fc	Beam Width			
3.0ft	0.91m	328.6fc	1.0ft	0.30m	1.0ft	0.30m
6.0ft	1.83m	79fc	2.1ft	0.64m	2.1ft	0.64m
9.0ft	2.74m	35.2fc	3.1ft	0.94m	3.1ft	0.94m
12.0ft	3.66m	19.2fc	4.1ft	1.25m	4.1ft	1.25m
15.0ft	4.57m	12.8fc	5.2ft	1.58m	5.2ft	1.58m
18.0ft	5.49m	9.1fc	6.2ft	1.89m	6.2ft	1.89m

- Delivered Lumen: 433 lm
   Vertical Beam Spread: 19.5°
   Horizontal Beam Spread: 19.5°

#### Polar Candela Distribution



Beam Width: 30°



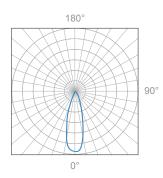
#### Illuminance at a Distance

Distance		Center Beam fc	Beam Width				
3.0ft	0.91m	202.7fc	1.4ft	0.43m	1.4ft	0.43m	
6.0ft	1.83m	50.1fc	2.9ft	0.88m	2.9ft	0.88m	
9.0ft	2.74m	21.3fc	4.3ft	1.31m	4.3ft	1.31m	
12.0ft	3.66m	11.7fc	5.7ft	1.74m	5.7ft	1.74m	
15.0ft	4.57m	8.2fc	7.2ft	2.19m	7.2ft	2.19m	
18 Oft	5.49m	6.3fc	8.6ft	2.62m	8.6ft	2 62m	

#### Delivered Lumen: 418 lm

■ Vertical Beam Spread: 26.9° ■ Horizontal Beam Spread: 26.9°

#### Polar Candela Distribution



Beam Width: 48°



#### Illuminance at a Distance

Distance		Center Beam fc	Beam Width				
3.0ft	0.91m	75.7fc	2.6ft	0.79m	2.6ft	0.79m	
6.0ft	1.83m	19.2fc	5.3ft	1.62m	5.3ft	1.62m	
9.0ft	2.74m	8.5fc	7.9ft	2.41m	7.9ft	2.41m	
12.0ft	3.66m	4.9fc	10.6ft	3.23m	10.6ft	3.23m	
15.0ft	4.57m	3.3fc	13.2ft	4.02m	13.2ft	4.02m	
18.0ft	5.49m	2.3fc	15.9ft	4.85m	15.9ft	4.85m	