X01C

INTERIOR

Spotlight | For ceilings, walls & counters

Dry location





Ordering Information				Clear Form
Date :				Quantity:
Project :				Note:
Type:				
Specifications				
Luminaire Example Code: X01-C1-1-MC				
Product	Canopy	Stem Length	Finish ¹	
X01			Aluminum Finishes:	
	C1 C3 C4 C23	1 = 1" (25mm) X custom ²	MC matte chrome BN brushed nickel	
System Components (Ordered Separately)				
Remote Driver :				* Consult MP Lighting Website or Factory.
Important Notes				
 Refer to Appendix or MP Lighting website for complete look of luminaire with different finish options. Available in 1" (25mm) increments, maximum length 96" (2438mm). 				
Warranty Notes & Disclaimer Malfunction and damage to product due to incompatible dimming system or misuse will not be covered under warranty. Consult MP Lighting for recommended drivers. If the fixture has an option to be installed with a dimming control system, consult a dimming system manufacturer with minimum load before installing. MP Lighting reserves the right, at its sole discretion, at any time and without notice, to make design changes to any of our products. Consult MP Lighting website for most updated documentation.				

X01C

INTERIOR

Spotlight | For ceilings, walls & counters

Dry location





Application

Environment Dry Location approved. IP 20.

Mounting C1/C21/C23: Retrofit to existing standard octagonal box using custom mounting plate (included). Requires remote

class II transformer (not included).

C3/C4: Retrofit to existing standard octagonal box using custom mounting plate (included). Requires remote class II

transformer (included).

Luminaire Construction

LED Light Source Lamp supplied by others.

Recommended: MR16, 50 W max or LED MR16 (SORAA lamp) 10W max.

Weight N/A

Material Fixture: Machined aluminum with electroplated finish.

Supplied with Standard installation housing: Comes with an adapter plate, two #8-32 screws, and wire nuts.

Warranty & LED Life 5 years limited warranty.

Estimated useful life of LED is 50,000 hours.

Ordered Separately

System Components Lamp (MR16, 50W Max. Covered glass recommended. Note:

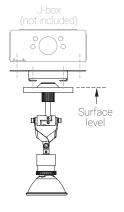
GE constant color lamp cannot be used with glass shade. For use with LED type MR16 check lamp manufacture for

specification and compatibility).

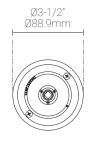
Mounting Options & Dimensions

LED Fixture Dimensions

Fixture



Bottom View (with lamp supplied by others)



3D View



Beam (with lamp supplied by others)



C1

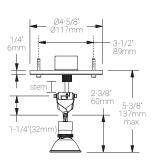
Canopy



Fixture with Canopy



Dimensions



С3

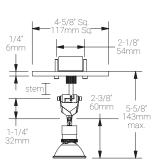
Canopy



Fixture with Canopy



Dimensions



Mounting Options & Dimensions

C4

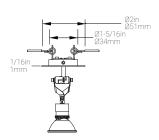
Canopy

Fixture with Canopy









C23

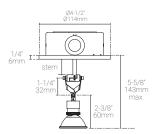
Canopy

Fixture with Canopy

Dimensions







Appendix

Aluminum Finishes



MC matte chrome



BN brushed nickel